# LUTIN - 306LPC

#### 306 - 1000 W TUNGSTEN



Type: Single lens luminaireSource: 1000 W Tungsten

• Optics: 150 mm Plano Convex lens

# Compact 3-in-1 fixture

Lutin is a multi-purpose 1K PC lensed fixture providing good directional light for smaller venues, schools and rental companies. Lenses can be quickly changed to PB or Fresnel for extra versatility.

#### **Features**

- Theatre front cassette: No light spill to distract audiences or performers
- Colour runners: Double runners to hold accessories and colour filters
- Barn door: Unique rotating barn door with 4 individually rotating blades makes even the most difficult angle possible
- Focus adjustment: Smooth focus adjustment from rear, even when lantern is hot, for a longer lamp life
- Focus reference: Index for easy focus reference
- Tilt reference on hanging yoke: Index for rapid repositioning

#### **Optical**

- Choice of 3 lenses: Fresnel, Plano-Convex & Pebble-Convex – no tools required
- A clean beam: Paint and light traps to avoid light leaks

#### Construction

- Made in France: Fully manufactured on the premises retaining complete control over all aspects of quality
- · Air vents: Efficient cooling with no light spill
- Bodywork: Strong sheet metal construction for durability
- Internal cable guide: To prevent cables from becoming entangled in movable lamp tray
- Moving parts: Smooth at all times, even when hot
- Captive knobs and handles: Additional security when working at height or in transit
- Access: Easy access to lamp house and lenses through top opening for fast and efficient maintenance
- Easy access to all parts: Easy cleaning, re-lamping and maintenance
- Specially designed handle: For fast cable changing without having to go inside the unit
- · Safety grid: Earthed safety grid fitted as standard
- Safety first: Front accessories safety cable attachment point







Lamp type: TungstenSocket: Gx9.5

Admissible lamps	Power *	Lumen output <sup>*</sup>	Colour temperature <sup>*</sup>	Life <sup>*</sup>	
<b>LIF:</b> T19 (T11) - <b>ANSI:</b> FWP/FWR	1 000 W	21 000 lm	3050K	750 h	
LIF: CP70 - ANSI: FVA/FVB	1 000 W	26 000 lm	3200K	200 h	

(\*) manufacturers data

### **Optics**

### **Characteristics**

• Type: Single lens • Shape:

Gel filter

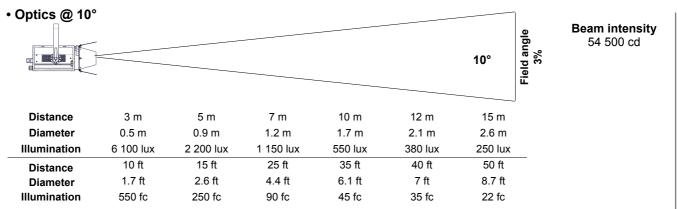
• Beam range: 10° to 66°

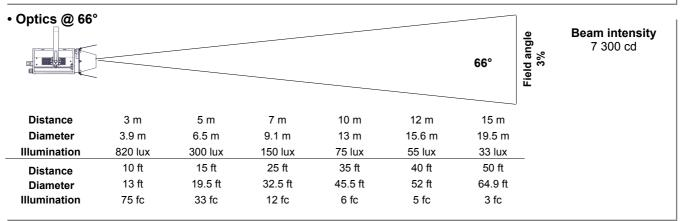
Shape: Square
 Standard size: 180x180 mm (7.1x7.1")

• Lens: 150 mm Plano Convex lens

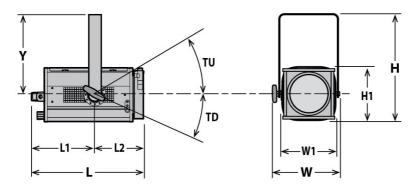
#### **Photometrics**

with LIF: CP70 - ANSI: FVA/FVB source





### **Dimensions and weight**



Weight: 7.2 kg (15.8 lbs)

Height	Length	Width	Yoke	Tilt
` ,	L= 430 mm (16.9 in) L1= 245 mm (9.6 in) L2= 185 mm (7.3 in)	W= 300 mm (11.8 in) W1= 208 mm (8.2 in)	Y= 290 mm (11.4 in)	TU= TBD° TD= TBD°

## **Shipping**

Weight: 8 kg (17.6 lbs)
 Volume: .05 m³ (1.77 ft³)

#### Installation

• Minimum distance to illuminated surface: 1.1 m (3.6 ft)

· Operating position:





## Warranty

• Period: 2 years See General Sales Condition on website

#### **Approvals**



#### Construction

• Housing: Steel sheet - Aluminium

• Colour: Black

• Cooling: Convection cooling

Maximum ambient temperature (Ta): 40°C (104°F)
 Maximum case temperature (Tc): 240°C (464°F)

• Total heat dissipation: 3 413 BTU/h

• Protection rating: 20

### **Electrical compatibility**

☑ 230/240 V - 50 Hz □ 115/120 V - 60 Hz

### **Power input**



- Type: attached power cord
  Cable: H07RNF 3G1.5
  Length: 3 m (9,8 ft)
- Power connector: CEE 7/7 (2P+E NF/Schuko)

### **Power consumption**

Voltage	Frequency	Current	Power
230 V	50 Hz	5 A	1000 W

## Model

306LPC	1000 W Tungsten Single lens luminaire - Gx9.5 socket - 150mm Plano Convex - 306LPC Lutin

## **Options**

CAV306E	Double slot front cassette for 185x185mm accessories	
PCP1716A	16A blue 2P+E 6h IEC60309 power connector	

## **Accessories**

PF500M2	180x180mm metal filter holder  1 included	
G500	180x180mm safety grid  1 included	
CP70	CP70 - Gx9.5 1000W 230V 200h 3200K lamp	
T19 (T11)	T19 (T11) - Gx9.5 1000W 230V 750h 3050K lamp	
CF500	4 rotating leaves on a rotating barndoor - 180x180mm ( without safety cable) - Weight: ,82 Kg	
L 150 F	Ø150 R110 Fresnel lens with lens holder - Weight: ,45 Kg	
L 150 PB	Ø150 R106 Pebble convex lens with lens holder - Weight: ,84 Kg	
876	Hook clamp 40x10mm with 28mm M10 screw for Ø35 to 50mm pipes - SWL: 50Kg - Weight: 1,25 Kg	
880	Hook clamp 40x10mm with 28mm M10 screw for Ø50 to 63mm pipes - SWL: 50Kg - Weight: 1,36 Kg	
CS2	Safety cable Ø3 mm L= 600mm - SWL: 75 Kg	